

Product List 2024

serology and immunology



Contents


Clinical immunology	5	Cellbin Fully
PeliClass IgG subclass reagents	6	Semi- Dispo
Monocyte activation test kit for pyrogen testing	7	Rea tech
MAT Kits	8	
	0	Reager
ELISA products	9	ABO
Cytokine ELISA kits	9	Rhesi
PeliKine human rapid sets,	9	Rhesi
228 tests (3 plates)		Rare
PeliPair reagent sets, 1824 tests (19 plates)	9	Cont
ELISA supplementary reagents	10	Anti-hu
, , ,		
Bioanalysis of biologics	11	Reager
MabTrack ELISA kits	11	Char
		ABO (
Blood group serology	12	Coor
Blood group corology	12	Scree
Cellbind gel cards	13	Ident
Reagents for Cellbind gel cards	14	Quality
ABO	14	Quali
Rhesus	14	
Rhesus second line	15	Educat
Rare antigens	15	Immu
Controls	15	
		Special
Reagent red cells for Cellbind gel cards	16	Plate
АВО	16	
Screening and identification	16	
Cellbind dilution media	16	

Cellbind equipment	17
Semi-automated	17
Disposables	17
2100000000	
Reagents for manual techniques	18
Reagents for blood grouping	19
ABO	19
Rhesus	19
Rhesus second line	20
Rare	20
Controls	21
Anti-human globulin (Coombs sera)	21
Reagents red cells	22
Characteristics	22
ABO (3% cell suspension)	22
Coombs (3% cell suspension)	22
Screening	23
Identification	23
Quality control products	24
Quality controls	24
Educational tools	24
Immunohaematology books	24
Specialised products	25
Platelet crossmatching	25

Reagents for manual 26 blood grouping techniques By CE-Immundiagnostika

ABO	27
Rhesus	27
Rhesus second line	27
Kell system	28
Control	28
MNS system + P1	29
Duffy, Kidd and Lewis	29
Rare sera	29
Potentiating reagents	30
Anti-human globulin	30
Control	30





Clinical immunology

PeliClass IgG subclass reagents

Essange Reagents manufactures kits and reagents for the determination of IgG subclass concentrations on the Beckman Coulter IMMAGE/IMMAGE 800 Immunochemistry systems.

Product no. Product name

M1895 PeliClass human IgG subclass Plus kit

Product no. Product name

M1891	PeliClass sheep anti human IgGI Plus
M1892	PeliClass sheep anti human IgG2 Plus
M1893	PeliClass latex sheep anti human IgG3
M1894	PeliClass latex sheep anti human IgG4
M1896	PeliClass human IgG subclass Plus calibrator set
M1897	PeliClass human IgG subclass Plus control 1
M1898	PeliClass human IgG subclass Plus control 2

Principle

The nephelometric determinations of IgG1 and IgG2 in serum are based on the specific reactions with monospecific, highly avid anti-IgG subclass antisera.

The turbidimetric determinations of IgG3 and IgG4 in serum are based on the specific reaction with a latex reagent coated with the monospecific, highly avid anti-IgG subclass antibodies for greater analytical sensitivity.

Content of the kit

The human IgG subclass Plus kit contains reagents to measure each of the 4 human subclasses in 50 tests, including calibrations and controls.

Calibrator values

The IgG subclass levels in the calibrators were determined using the ERM-DA470 as calibrator. The assigned values are 6.210 g/L for IgG2, 3.450 g/L for IgG2, 0.390 g/L for IgG3, and 0.591 g/L for IgG4 and are derived from WHO 67/97.

Monocyte Activation Test kit for pyrogen testing

Pharmaceutical products intended for parenteral use must be free of pyrogens (fever-inducing substances), which can originate from bacteria, viruses and fungi. Traditionally, the presence of pyrogens in these products has been investigated using the Rabbit Pyrogen Test (RPT).

The Monocyte Activation Test (MAT) is an in vitro-based alternative assay which determines pyrogenic activity in pharmaceutical products by measuring cytokine production of human monocytes. The MAT detects both endotoxin and non-endotoxin pyrogens relevant to humans.

In June 2021, the European Pharmacopoeia (Ph.Eur.) commission made the decision to engage on a path that should ultimately lead to the complete replacement of the RPT in the Ph. Eur, within approximately 5 years. The Ph. Eur. considers the MAT, after a product-specific validation, to be suitable as a replacement for the RPT (Ph. Eur. chapter 2.6.30).

The principle of the test is that a human source of monocytes (e.g. peripheral blood mononuclear cells: PBMCs) are incubated with the test sample, controls, and depending on the method, an endotoxin standard curve. Following incubation at 37°C, the cell culture supernatant is collected and analysed for the presence of cytokines, e.g. interleukin-6 (IL-6), by enzyme-linked immunosorbent assay (ELISA). Essange Reagents offers a complete kit solution to perform each step of the MAT, the MAT Cell Set (product number M2016), or the MAT Cell Set HS (product number M2017) to perform the cell incubation with the test sample and the PeliKine Human IL-6 ELISA Rapid Set A (product number M2018) in combination with the PeliKine Human IL-6 ELISA Rapid Set B (product number M2019) to perform the ELISA on the cell culture supernatant.

The reactivity towards endotoxin, in comparison to the current FBS-based MAT kit (product number M2016), is only slightly lower, the reactivity to Non-Endotoxin Pyrogens is in general comparable or higher. A comparison study of both MAT kits is published in the peer-reviewed journal:



The new human AB serum-based MAT is, therefore, considered to be the first choice for most pharmaceutical products, while in specific cases the FBS-based MAT could prove more suitable (e.g. for testing certain vaccines against diseases for which the donors of the human AB serum may already have antibodies, which could interfere in the MAT assay).

Essange Reagents also offers the MAT as test service. In our GMP and ISO 15189 certified laboratory, we perform MAT feasibility testing, method development, product-specific validations and in-process/batch release testing. More information can be found on our website: essange-reagents.com.

MAT kits

Product no.	Product name	Package	Description
M2016	MAT Cell Set	 Kit, sufficient for three 96-well plates: 3 vials of cryo-preserved pooled MAT Cells 3 vials of MAT Culture Medium Supplement (based on Fetal Bovine Serum) 	 MAT Cells qualified according to Ph. Eur. chapter 2.6.30 Limit of Detection (LOD): ≤ 0.02 EU/mL Detection of Non-Endotoxin Pyrogens Storage at -80°C (no liquid nitrogen required) Test up to 3 samples per plate
M2017	MAT Cell Set HS	 Kit, sufficient for three 96-well plates: 3 vials of cryo-preserved pooled MAT Cells 3 vials of MAT Human Serum Supplement 	 Validated with M1916 and M1980 as cytokine readout (not included) Fully compliant with Ph. Eur. chapter 2.6.30 requirements Limit of Detection (LOD): ≤ 0.08 EU/mL Improved detection of Non-Endotoxin Pyrogens
M1916	PeliKine compact human IL-6 kit	Kit, sufficient for three 96-well plates	 Validated with M1916 as cytokine readout (not included) IL-6 ELISA Standard range: 0.6 - 450 pg/mL
M1980	PeliKine Tool set 1	Kit, sufficient for three 96-well plates	Additional reagents for application in PeliKine compact ELISA kits
M2018 [NEW!]	PeliKine Human IL-6 ELISA Rapid Set A	Kit, sufficient for three 96-well plates	 Validated with M2019 as cytokine readout (not included) IL-6 ELISA Standard range: 0.6 - 450 pg/mL
M2019 [NEW!]	PeliKine Human IL-6 ELISA Rapid Set B	Kit, sufficient for three 96-well plates	 Validated with M2018 as cytokine readout (not included) IL-6 ELISA Standard range: 0.6 - 450 pg/mL

ELISA products

Cytokine ELISA kits

We offer a new cytokine ELISA kit available as Pelikine Human IL-6 ELISA Rapid Set A combined with Pelikine Human IL-6 ELISA Rapid Set B. In contrast to the outdated Pelikine compact human IL-6 kit (product number M1916), the new kit contains pre-coated plates, reducing hands-on time and enhancing efficiency. The easy-to-follow IFU warrants reliable results.

PeliKine Human Rapid Sets, 228 tests (3 plates)

Product no.	Cytokine	Sensitivity	Standard range
M2018	IL-6	1.0 pg/mL	0.6 - 450 pg/mL
M2019	IL-6	1.0 pg/mL	0.6 - 450 pg/mL

PeliPair reagent sets, 1824 tests (19 plates)

The set contains five times the coating antibody and biotinylated detection antibody, as well as the cytokine standard from the compact kits, and is sufficient for 1824 tests (including calibration curves).

Product no.	Cytokine
M9316	IL-6



ELISA supplementary reagents

Product no.	Package	Description
M2051	0.1 mL	Streptavidin poly HRP, 1 mg/mL
M2032	1 mL	Streptavidin poly HRP, 1 mg/mL
M1940	55 mL	HPE buffer to dilute samples and poly HRP, eliminating matrix effects



Bioanalysis of biologics

Therapeutic drug monitoring (TDM) is vitally important to optimise therapy for all patients treated with biologics.

Monitoring drug levels is relevant as it can guide treatment decisions to optimise treatment efficacy.


It brings both under and overtreatment to light. Therefore, we developed highly specific assays to monitor biopharmaceutical drug levels in serum and plasma.

MabTrack ELISA kits

Product no.	Product name	Package	Description	
M2910	MabTrack level adalimumab	32 - 88 tests *	ELISA for quantitative measurement of adalimumab drug levels, CE IVD, ready for use	
M2920	MabTrack level infliximab	32 - 88 tests *	ELISA for quantitative measurement of infliximab drug levels, CE IVD, ready for use	

Total capacity depends on single or duplicate measurements and the number of runs. Maximum of 4 runs.





Blood group serology

Cellbind gel cards

Product no.	Product name	Package	Description
K7000	Cellbind Screen	48 cards	Universal Cellbind gel card for all blood group serology tests, including typing for blood group antigens, reverse typing, antibody screening, antibody identification, crossmatch and DAT. Each column contains anti-IgM, anti-IgG and anti-C3d.
K7012	Cellbind Direct Type	48 cards	Cellbind gel card for typing of blood group antigens on red cells including, red cells with a positive DAT. Each column contains anti-IgM.



Reagents for Cellbind gel cards

ABO

Product no.	Product name	Package	Clone	Method
K1188	Pelikloon anti-A (IgM) monoclonal	3x10 mL	BIRMA1	No Incubation
K1189	Pelikloon anti-B (IgM) monoclonal	3x10 mL	LB2	No Incubation
K1190	Pelikloon anti A,B (IgM) monoclonal	3x10 mL	ES4/ES15	No Incubation

Rhesus

Product no.	Product name	Package	Clone	Method
K1255	Pelikloon anti-D (IgM) monoclonal	10 mL	RUM-1	No Incubation
K1151*	Pelikloon anti-D-enhanced (IgM) monoclonal	10 mL	LDM1/ESD1M	No Incubation
K1157**	Pelikloon anti-D mix (IgG/IgM) monoclonal	10 mL	TH28/MS26	Combination of incubation and no incubation
K1195	Pelikloon anti-C (IgM) monoclonal	5 mL	MS24	No Incubation
K1196	Pelikloon anti-c (IgM) monoclonal	5 mL	MS33	No Incubation
K1191	Pelikloon anti-E (IgM) monoclonal	5 mL	MS260	No Incubation
K1197	Pelikloon anti-e (IgM) monoclonal	5 mL	MS62/MS69	No Incubation

K1151 (one phase reagent): Direct agglutination of (weak) D positive and D variant red blood cells
 K1157 (two phase reagent): Direct agglutination of (weak) D positive red blood cells (IgM) and

indirect agglutination of weak D and D variant red blood cells (IgG)

Rhesus second line

Product no.	Product name	Package	Clone	Method
K1202	Pelikloon anti-C (IgM) monoclonal	5 mL	MS273	No Incubation
K1203	Pelikloon anti-c (IgM) monoclonal	5 mL	MS35	No Incubation
K1204	Pelikloon anti-E (IgM) monoclonal	5 mL	MS80/MS258	No Incubation
K1205	Pelikloon anti-e (IgM) monoclonal	5 mL	MS21/MS63	No Incubation

Rare antigens

Product no.	Product name	Package	Clone	Method
K1199	Pelikloon anti-K (IgM) monoclonal	5 mL	MS56	No Incubation
K1236	Anti-Fyª (IgG) monoclonal AGT method	3 mL	P3TIM	Incubation

Controls

Product no.	Product name	Package	Description
K1156	Pelikloon control monoclonal	10 mL	Control on false-positive results with monoclolal blood grouping reagents



Reagent red cells for Cellbind gel cards

ABO

Product no.	Product name	Package	Description
K7240	Cellbind A ₁ reagent red cells 10	10 mL	Confirmation of ABO groups
K7241	Cellbind A ₂ reagent red cells	10 mL	Control cells
K7242	Cellbind B reagent red cells	10 mL	Confirmation of ABO groups
K7243	Cellbind O positive reagent red cells	10 mL	Control cells

Screening and identification

Product no.	Product name	Package	Description
K7200	Cellbind P2	2x10 mL	For the detection of antibodies
K7210	Cellbind P3	3x10 mL	For the detection of antibodies
K7230	Cellbind ID16	16x3 mL	For the identification of antibodies

Cellbind dilution media

Product no.	Product name	Package	Description
K7110	Cellbind LISS	100 mL	For diluting cells intended for typing, DAT, crossmatch and autocontrol
K7130	Cellbind LISS	3x25 mL	For diluting cells intended for typing, DAT, crossmatch and autocontrol
K7180	Cellbind DILUENT	100 mL	For diluting cells intended for reverse typing, screening and identification

Cellbind equipment

Fully automated

Product no.	Product name	Description
K7320	Magister C24	Fully automated blood group serology system for Cellbind gel cards

Semi-automated

Product no.	Product name	Description	
K7300	Cellbind dispenser	For the addition of Cellbind LISS	
K7312	Cellbind Centrifuge (12 cards)	For (up to) 12 Cellbind gel cards	
K7314	Cellbind Incubator	For (up to) 24 Cellbind gel cards	

Disposables

Product no.	Product name	Package
K7390	Stirrer balls	3x80 balls
K7391	Deepwell tubes	1.4 mL (bag = 960 tubes)
K7392	Reusable tube holder	For 96 tubes
K7393	Decon 90	1L
K7394	Evaporation caps	Bag of 20 pcs



Reagents for manual techniques

Reagents for blood grouping

ABO

Product no.	Product name	Package	Clone	Method
K1188	Pelikloon anti-A (IgM) monoclonal	3x10 mL	BIRMA1	Direct
K1189	Pelikloon anti-B (IgM) monoclonal	3x10 mL	LB2	Direct
K1190	Pelikloon anti A,B (IgM) monoclonal	3x10 mL	ES4/ES15	Direct

Rhesus

Product no.	Product name	Package	Clone	Method
K1255	Pelikloon anti-D (IgM) monoclonal	10 mL	RUM-1	Direct
K1151*	Pelikloon anti-D-enhanced (IgM) monoclonal	10 mL	LDM1/ESD1M	Direct
K1157**	Pelikloon anti-D mix (IgG/IgM) monoclonal	10 mL	TH28/MS26	Combination of indirect & direct
K1195	Pelikloon anti-C (IgM) monoclonal	5 mL	MS24	Direct
K1196	Pelikloon anti-c (IgM) monoclonal	5 mL	MS33	Direct
K1191	Pelikloon anti-E (IgM) monoclonal	5 mL	MS260	Direct
K1197	Pelikloon anti-e (IgM) monoclonal	5 mL	MS62/MS69	Direct

K1151 (one phase reagent): Direct agglutination of (weak) D positive and D variant red blood cells
 K1157 (two phase reagent): Direct agglutination of (weak) D positive red blood cells (IaM) and

K1157 (two phase reagent): Direct agglutination of (weak) D positive red blood cells (IgM) and indirect agglutination of weak D and D variant red blood cells (IgG)

Rhesus second line

Product no.	Product name	Package	Clone	Method
K1202	Pelikloon anti-C (IgM) monoclonal	5 mL	MS273	Direct
K1203	Pelikloon anti-c (IgM) monoclonal	5 mL	MS35	Direct
K1204	Pelikloon anti-E (IgM) monoclonal	5 mL	MS80/MS258	Direct
K1205	Pelikloon anti-e (IgM) monoclonal	5 mL	MS21/MS63	Direct
K1199	Pelikloon anti-K (IgM) monoclonal	5 mL	MS56	Direct

Rare

Product no.	Product name	Package	Clone	Method
K1201	Pelikloon anti-C ^w (IgM) monoclonal	2 mL	MS110	Direct
K1300	Pelikloon anti-JKª (IgM) monoclonal	2 mL	MS15	Direct
K1301	Pelikloon anti-JK ^b (IgM) monoclonal	2 mL	MS8	Direct
K1302	Pelikloon anti-M (IgG) monoclonal	2 mL	LM110	Direct
K1313	Pelikloon anti-N (IgG) monoclonal	2 mL	BO3	Direct
K1304	Pelikloon anti-S (IgM) monoclonal	2 mL	MS94	Direct
K1305	Pelikloon anti-P ₁ (IgM) monoclonal	2 mL	P3NIL100	Direct
K1306	Pelikloon anti-Leª (IgM) monoclonal	2 mL	LEA2	Direct
K1317	Pelikloon anti-Le ^b (IgA) monoclonal	2 mL	P3F234MD4	Direct
K1310	Pelikloon anti-k (IgM) monoclonal	2 mL	Lk1	Direct
K1236	Anti-Fyª (IgG) monoclonal AGT method	3 mL	P3TIM	Indirect
K1337	Anti Fy ^b AGT method	3 mL		Indirect
K1343	Anti-s AGT method	3 mL		Indirect
K1344	Anti Wrª AGT method	3 mL		Indirect

Controls

Product no.	o. Product name Package		Description
K1146	AB serum (pooled)	10 mL	Control on false-positive results with polyclonal blood grouping reagents
K1152	52 Pelikloon enhanced .	10 mL	Control on false-positive results with enhanced blood grouping reagents
K1156	Pelikloon control monoclonal	10 mL	Control on false-positive results with monoclonal blood grouping reagents

Anti-human globulin (Coombs sera)

AHG contains anti-human IgG antibodies and/or anti-complement antibodies and can be used for the (in)direct antiglobulin test. All AHG (Coombs sera) are suitable for the tube technique.

Product no.	Product name	Package	Clone	Method
K1131	Monospecific anti-human IgG	10 mL		iat (peg) dat
K1377	Pelikloon anti-C3d monoclonal	5 mL	BRIC8	DAT
K1193	Pelikloon polyspecific anti-human serum	10 mL	BRIC8	IAT (LISS or BSA) DAT
K1194	Pelikloon polyspecific anti-human serum (green)	10 mL	BRIC8	IAT (LISS or BSA) DAT



Reagents red cells

Characteristics

- Identification panels always include a Kpª, Luª and Wrª positive cell, a k negative cell and an $R_{\rm r_2}$ cell
- The panels always contain C^w positive cells and the three cell screening panels are Bg°, Bg^b and Bg° negative
- All characteristics, such as unique rare antigens and mutations, are reported if known
- Produced every four weeks

ABO (3% cell suspension)

Product no.	Product name	Package	Description
K1140	A ₁ reagent red cells	10 mL	Confirmation of ABO groups
K1141	A ₂ reagent red cells	10 mL	Control cells
K1142	B reagent red cells	10 mL	Confirmation of ABO groups
K1143	O positive reagent red cells	10 mL	Control cells
K1144	O negative reagent red cells	10 mL	Control cells

Coombs (3% cell suspension)

Donors are blood group O/D positive. The red blood cells are sensitised with IgG anti-D antibodies.

Product no	Product name	Package
K1138	CCC coombs control cells strong	10 mL
K1145	CCC coombs control cells	10 mL

Screening

Donors are blood group O.

Product no.	Product name	Package	Description
K1388	Screening set 1+2	2x10 mL	For the detection of antibodies (3%)
K1148	Screening panel 123	3x10 mL	For the detection of antibodies (3%)
K1393	Wr ^a positive reagent red cells	3 mL	For the detection of antibodies (3%)
K5010	Column panel 123	3x10 mL	For the detection of antibodies (0.8%)

Identification

Donors are blood group O.

Product no.	Product name	Package	Description
K1385	Makropanel 16	16x3 mL	For the detection of antibodies (3%)
K1384	Makropanel 16P (papain)	16x3 mL	Papain treated cells, for the identification of antibodies (3%)



Quality control products

Quality controls

Product no.	Product name	Package	Description
K1379	PeliControl	2x8 mL	To be used as patient samples for internal quality control procedures for checking ABO/Rh-D, reverse blood typing and antibody screening. Contains two whole blood samples.
K1399	PeliControl CcEe-K	8 mL	To be used as patient sample for internal quality control procedures for checking Rhesus phenotype and K blood grouping. Contains one whole blood sample

Educational tools

The book Immunohaematology is published by Sanquin and discusses the theoretical backgrounds of blood group serology/immunohaematology and has become indispensable in today's transfusion laboratory.

Immunohaematology books

Product no.	Product name	Description	
K3010	Erytrocytenserologie	Dutch version	
K3010EN	Immunohaematology	English version	

Specialised products

Platelet crossmatching

Microtiter plate based platelet test for the detection of anti-HLA and anti-HPA platelet antibodies.

Product no.	Product name	Package	Description
K1360	MASPAT kit	96 tests	One pre-coated microtiter plate and all required reagents
K1139	MASPAT indicator red cells	10 mL	0.3% sensitised red blood cells for use in MASPAT kit





Reagents for manual blood grouping techniques By CE-Immundiagnostika

ABO

Product no.	Product name	Package	Clone	Method
K-01210	Anti-A	10 mL	BIRMA-1	Direct
K-02210	Anti-B	10 mL	LB-2	Direct
K-03110	Anti-AB	10 mL	A-5E10/B-2D7	Direct
K-30405	Anti-A ₁ (lectin)	5 mL	Dolichos biflorus	Direct
K-31105	Anti-H	5 mL	1093 4C 11	Direct

Rhesus

Product no.	Product name	Package	Clone	Method
K-06210	Anti-D	10 mL	RUM-1	Direct
K-07110	Anti-D blend	10 mL	TH-28/MS-26	Combination of Direct and Indirect
K-04105	Anti-C	5 mL	MS-24	Direct
K-05105	Anti-c	5 mL	MS-33	Direct
K-08205	Anti-E	5 mL	MS-12/MS-260	Direct
K-09205	Anti-e	5 mL	MS-62/MS-69	Direct
K-32102	Anti-C ^w	2 mL	MS-110	Direct

Rhesus second line


Product no.	Product name	Package	Clone	Method
K-04205	Anti-C	5 mL	MS-273	Direct
K-05205	Anti-c	5 mL	MS-35	Direct
K-08105	Anti-E	5 mL	MS-80/MS-258	Direct
K-09105	Anti-e	5 mL	MS-16/MS-21/MS-63	Direct

Kell system

Product no.	Product name	Package	Clone	Method
K-10105	Anti-K	5 mL	MS-56	Direct
K-11305	Anti-k	5 mL	Coombs reactive	Indirect
K-16302	Anti-Kp°	2 mL	Coombs reactive	Indirect
K-17302	Anti-Kp ^b	2 mL	Coombs reactive	Indirect

Control

Produc	et no.	Product name	Package	Method
K-33110)	Control reagent monoclonal	10 mL	Direct



MNS system + P_1

Product no.	Product name	Package	Clone	Method
K-22102	Anti-M	2 mL	11H2	Direct
K-23102	Anti-N	2 mL	1422C7	Direct
K-24102	Anti-S	2 mL	MS-94	Direct
K-25102	Anti-s	2 mL	P3BER	Indirect
K-26102	Anti-P ₁	2 mL	650	Direct

Duffy, Kidd and Lewis

Product no.	Product name	Package	Clone	Method
K-12305	Anti-Fy ^a	5 mL	Coombs reactive	Indirect
K-13305	Anti-Fyb	5 mL	Coombs reactive	Indirect
K-14102	Anti-Jkª	2 mL	MS-15	Direct
K-15102	Anti-Jk ^b	2 mL	MS-8	Direct
K-18102	Anti-Leª	2 mL	LEA2	Direct
K-19102	Anti-Leb	2 mL	LEB2	Direct

Rare sera

Product no.	Product name	Package	Clone	Method
K-20302	Anti-Lu°	2 mL	Coombs reactive	Indirect
K-21302	Anti-Lu ^b	2 mL	Coombs reactive	Indirect
K-28302	Anti-Xgª	2 mL	Coombs reactive	Indirect
K-29302	Anti-Di ^a	2 mL	Coombs reactive	Indirect

Potentiating reagents

Product no.	Product name	Package	Method
K-36210	LISS Reagent	10 mL	PISS-IAT
K-37110	Bromelin solution	10 mL	BSA-IAT
K-39110	Bovine albumin 22%	10 mL	BSA-IAT
K-43110	PEG 4000 20%	10 mL	PEG-IAT

Anti-human globulin

Product no	o. Product name	Package	Method
K-35310	Monospecific anti-human IgG	10 mL	IAT (PEG) DAT

Control

I	Product no.	Product name	Package	Method
ł	K-38110	Bromelin control reagent	10 mL	BSA-IAT

Essange Reagents has done its utmost to ensure that the contents of this Product List is accurate and up-to-date. However, Essange Reagents is nog liable for possible errors in this Product List. Information in this Product List is subject to change without notice. Essange Reagents reserves the right to de-list a product during the year.



Essange Reagents Plesmanlaan 125 NL - 1066 CX Amsterdam

P.O. Box 9190 NL - 1006 AD Amsterdam

www.essange-reagents.com KM-EN2024 For technical information Telephone: +31 20 4570707 E-mail: info@essange-reagents.nl

For order enquiries Telephone: +31 20 4570708 E-mail: ordering@essange-reagents.nl